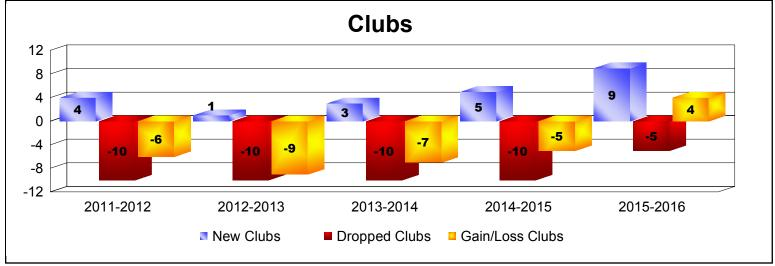
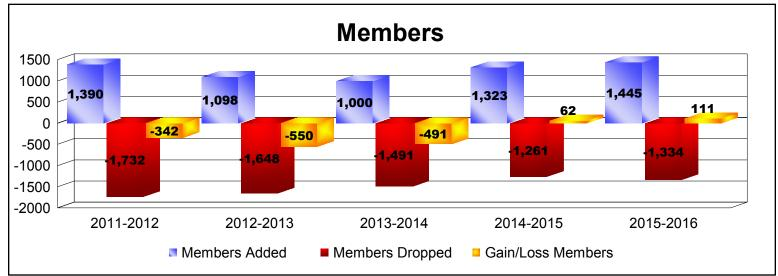
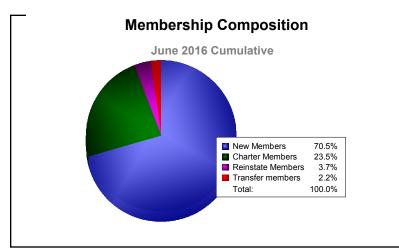
District 354 D

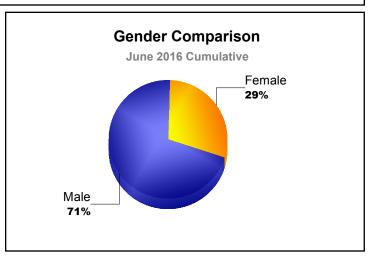
As of June 2016 Cumulative

Year	New Clubs	Dropped Clubs	Gain/ Loss Clubs	New Members	Charter Members	Reinstate Members	Transfer Members	Total Member Added	Total Members Dropped	Gain/ Loss Members
2011-2012	4	-10	-6	1175	109	65	41	1390	-1732	-342
2012-2013	1	-10	-9	973	29	60	36	1098	-1648	-550
2013-2014	3	-10	-7	784	113	34	69	1000	-1491	-491
2014-2015	5	-10	-5	1072	154	50	47	1323	-1261	62
2015-2016	9	-5	4	1019	340	54	32	1445	-1334	111
Average	4	-9	-5	1005	149	53	45	1251	-1493	-242









MBR0065 Page 1 of 1 9/15/2016 10:43:57AM